Technical sheet :



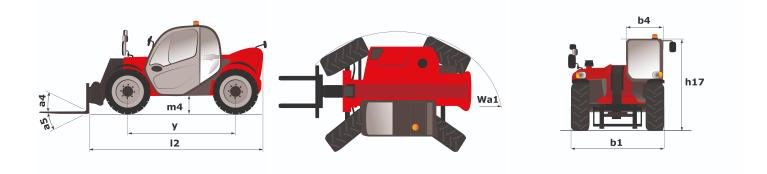




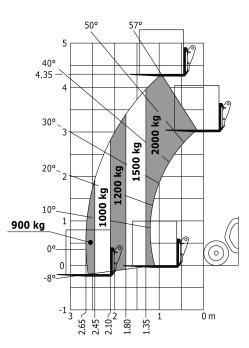
Capacities	
Max. capacity	Q
Max. lifting height	h3
Max. Reach	14
Breakout force with bucket (daN)	
Weight and dimensions	
Overall length to carriage	12
Overall length (with forks)	I1
Overall width	b1
Overall height	h17
Wheelbase	У
Ground clearance	m4
Overall cab width	b4
Tilt-up angle	a4
Outer turning radius	Wa3
External turning radius (over tyres)	Wa1
Unladen weight (with forks)	
Tyres type	
Standard tyres	
Standard tyres	
Forks length / width / section	l/e/s
Performances	
Lifting	
Lowering	
Extension	
Retraction	
Scoop	
Crowd	
Dump	
Engine	
Engine brand	
Engine norm	
Engine model	
Number of cylinders / Capacity of cylinders	
I.C. Engine power rating (hp) - Power (kW)	
Max. torque / Engine rotation (rpm)	
Drawbar pull (Laden)	
Transmission	
Transmission type	
Number of gears (forward / reverse)	
Max. travel speed (may vary according to applicable regulations)	
Parking brake	
Service brake	
Axle Manufacturer	
Hydraulics	
Pump Type	
Hydraulic flow / Pressure	
Tank capacities	
Engine oil	
Hydraulic oil	
Fuel tank	
Noise and vibration	
Noise at driving position (LpA)	
Noise to environment (LwA)	
Vibration on hands/arms	
Miscellaneous	
Steering wheels (front / rear)	
Drive wheels (kreat / rear)	
Drive wheels (front / rear) Safety / cabin homologation	


	Metric
	2000 kg
	4.35 m
	2.65 m
	1886
	3.64 m
	3.64 m
	1.49 m
	1.97 m
	2.13 m
	0.24 m
	0.79 m
	12
	2.98 m 2.98 m
	4190 kg
	Pneumatic
	Camso - 12-16,5 12PR SKS 532
	Camso 12-16.5 12PR SKS 532
	1200 mm x 125 mm x 45 mm
	5 s
	3.5 s
	4.8 s
	3 s
	3.3 s
	3.3 s 2.7 s
	2.75
	Kubota
	Stage V
	V2607_DI_E3B
	4 - 2615 cm ³
	57 / 42 kW
	174 @ 1600
	2850
	Hydrostatic 2 / 2
	2 / 2 25 km/h
	Automatic Negative Hand-brake
	Frein à disques sur le cardan
	Dana
	Gear pump
	77.4 / 235 Bar
	10
	70
	70 I 60 I
	60
	60 I 76 dB(A)
	60 I 76 dB(A) 104 dB(A)
	60 I 76 dB(A)
	60 I 76 dB(A) 104 dB(A) 2.5 Nm
	60 I 76 dB(A) 104 dB(A)
[Stan	60 l 76 dB(A) 104 dB(A) 2.5 Nm 2 / 2

Dimensional drawing



Load chart







Siège Social 430 rue de l'Aubinière - 44150 Ancenis Cedex - France Tel: +33(0)2 40 09 10 11 - Fax: +33 (0)2 40 09 10 97 www.manitou.com



This brochure describes versions and configuration options for Manitou products which may be fitted with different equipment. The equipment described in this brochure may be standard, optional or not available depending on version. Manitou reserves the right to change the specifications shown and described at any time and without prior warning. The manufacturer is not liable for the specifications given. For more information, contact your Manitou dealer. Non-contractual document. Product descriptions may differ from actual products. List of specifications is not comprehensive. The logos and visual identity of the company are the property of Manitou and may not be used without authorisation. All rights reserved. The photos and diagrams contained in thisbrochure are provided for information only.

MANITOU BF SA - Limited company with board of directors - Share capital: 39,547,824 euros - 857 802 508 RCS Nantes