Technical sheet

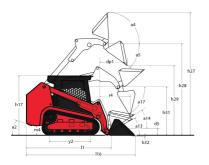
2500RT NTX:3

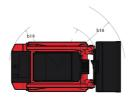
Compact Track Loaders



Weight and dimensions	Metric
h27 - Overall Operating Height – Fully Raised	4267 mm
h28 - Height to Hinge Pin – Fully Raised	3251 mm
dp1 - Reach - Fully Raised	876 mm
a5 - Dump Angle at Full Height	41 °
h29 - Dump Height	2489 mm
a4 - Maximum Rollback Angle - Fully Raised	102.50 °
h17 Overall Height to Top of ROPS	2111 mm
l16 - Overall Length with Bucket	4008 mm
h31 - Specified Height	1720 mm
r4 - Reach at Specified Height	1720 mm
a17 - Dump Angle at Specified Height	75 °
a13 - Maximum Rollback Angle At Ground	30 °
d5 - Carry Position	208 mm
a14 - Maximum Rollback Angle at Carry Position	31.60 °
h32 - Digging Position - Below Ground	13 mm
a2 - Departure Angle	25 °
m4 - Ground Clearance to Chassis	335 mm
Track Gauge	1313 mm
b20 - Track Shoe Width	450 mm
y2 - Crawler Base	1562 mm
b1 - Overall Width - Less Bucket A	1765 mm
e1 - Bucket Width	2131 mm
b18 - Clearance Circle – Front with Bucket	2499 mm
Maximum Rollback at Specified Height	66.80 °
Angle of Approach	90 °
Grouser Height	25 mm
	1134 kg
Operating Capacity at 35% Tipping Load	1620 kg
Operating Capacity at 50% Tipping Load Operating Weight	5203 kg
Track width	450 mm
Performances	430 111111
Ground Speed - Single Speed	9.30 km/h
Ground Speed - Two Speed	13.20 km/h
Drawbar Pull	5792 kg
Bucket Breakout - Tilt Cylinder	3803 kg
Bucket Breakout - Lift Cylinder	3373 kg
Engine	3373 kg
Make	Deutz
Model	TD 3.6
Motor type	Interim Tier IV
Gross Power	74.30 hp / 55.40 kW
Net Power	52.70 hp / 70.70 kW
Maximum Torque	330 Nm at -
Battery (CCA)	12 V / -
Starter	74.30 hp
Alternator	74.30 hp / 1.33 kW
Hydraulics	74.50 HP / 1.55 KW
Auxiliary Hydraulic Flow – Rated Speed	94.30 l/min
High-Flow Auxiliary Hydraulics – Option	141.60 l/min
Tank capacities	141.00 /111111
	8.50 l
Oil Pan Capacity	8.50 l 91 l
Reservoir Capacity Hydraulis Reservoir Tank	
Hydraulic Reservoir Tank	52.20
Displacement / cylinders	2601/4
Displacement / cylinders Engine coolant	3.60 l / 4 19.30 l

Dimensional drawing

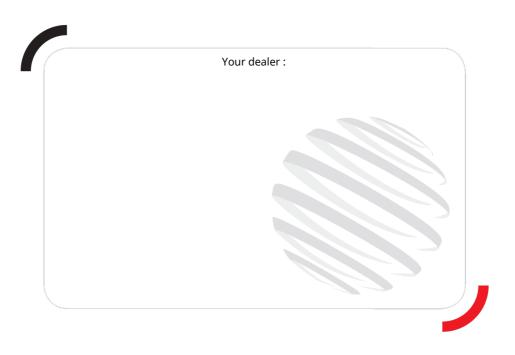






Equipments

Engine	
Engine Auto-Shutdown System	Standard
Engine Alert System with Error Display	Standard
Glowplugs Starts Assist	Standard
Dual-Element Air Cleaner with Indicator	Standard
Hydraulics	
Auxiliary Hydraulics	Standard
High-Flow Auxiliary Hydraulics	Optional
Undercarriage	
Elevated Planetary Final Drives	Standard
Single Flange Front/Dual Flange Rear Idlers	Standard
Rubber Track Undercarriage System	Standard
Dedicated Undercarriage	Standard
Structure	
Tilt-out Foot Pod	Standard
Combination Radiator & Hydraulic Oil Cooler	Standard
Anti-Vandalism Lock Provisions	Standard
Mechanical Lift Cylinder Lock	Standard
Operator station	
ROPS/FOPS Level II Overhead Guard	Standard
Pressurized Cab Enclosure with A/C	Optional
IdealAccess™ Fold-Up Door	Optional
Multi-Function Function Display Screen	Standard
Drive Sensitivity Adjustment	Standard
Electronic Attachment Control - 14-Pin Connector	Optional
Electro-Hydraulic Joystick Controls	Standard
Selectable Control Pattern Configuration (ISO / Dual-Hand)	Optional
Variable Speed Control, Selectable On & Off	Optional
Foot Throttle	Standard
Full-Suspension Seat	Standard
Suspension Seat - Air Ride	Optional
Performance	
All-Tach® Attachment Mounting System	Standard
Power-A-Tach® Attachment Mounting System	Optional
Selectable Self-Leveling Hydraulic Lift Action 4	Optional
Back-Up Alarm	Standard
IdeaTrax™ Automatic Track Tensioning System	Standard
Straight Tracking	Standard
Two-Speed Hydrostatic Drive System	Standard
Horsepower Management System	Standard





Siège Social

B.P. 249 - 430 rue de l'Aubinière - 44158 Ancenis Cedex - France Tel: 00 33 (0)2 40 09 10 11 - Fax: 00 33 (0)2 40 09 10 97 manitou.com



This brochure describes versions and configuration options for Manitou products which may be fitted with different equipment. The equipment described in this brochure may be standard, optional or not available depending on version. Manitou reserves the right to change the specifications shown and described at any time and without prior warning. The manufacturer is not liable for the specifications given. For more information, contact your Manitou dealer. Non-contractual document. Product descriptions may differ from actual products. List of specifications is not comprehensive. The logos and visual identity of the company are the property of Manitou and may not be used without authorisation. All rights reserved. The photos and diagrams contained in thisbrochure are provided for information only. MANITOU BF SA-Limited company with board of directors - Share capital: 39,547,824 euros - 857 802 508 RCS Nantes